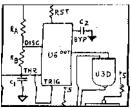



# In This Issue











A Photo Essay of the First Annual West Coast Computer Faire, by our own multi-talented Rick Meyer. Lots of people, lots of excitement. Take a look for yourself...... page 4 & 5.

Software Technology debuts! An informative article on the care and choosing of your cassette tape system...... page 11.

How to stop your Sol and see what's happenin'. The first in a series of articles on creating a Run/Stop circuit for your Sol. ..... page 7

Sol goes international. Easy operation of the Sol at 50 Hz..... page 2.

Letter from the Editor pag	ge 3.
----------------------------	-------

Testing your audio cassette hardware; a useful matching language routine ...... page 8.

Reader Feedback ...... page 6 & 7.

The Newest from Newett Awl: swapping bytes ...... page 3.

Bug Squad..... page 9.



Here we are, now in the third issue of ACCESS, and as Aram and I have told you in the past, we openly solicit your thoughts, opinions, input and output on many fronts. Critiques are always welcome - some good ideas have been coming in the mail, and we'll be happy to see others on how we can improve our service.

**Notes on availability and delivery.** Since the last ACCESS, we've pretty well completed deliveries on BASIC/5 and CUTER software packages. GAMEPAC 1, MATHPACK, and TREK 80 on cassette are next in line; deliveries on them will begin in July, and much of our other software will be forthcoming later this summer.

Deliveries of Helios II, our dual-drive floppy disc system, are targeted to begin in mid-to-late July. We'll ship the earliest orders first, but due to the large number of back orders on file, it will be some time before we're totally caught up on deliveries.

We've already begun deliveries of our 16KRA dynamic memory board although slowly. If you have one on order, you can be assured of receiving it soon.

Specifications sheets for the new GPM (General Purpose Memory) Module will be available in July. You can get them from our Customer Service Department or your local PTC dealer.

**Sol Users' Group.** If you currently own a Sol computer, you may be interested in the Sol Users' Group. The Group was created to provide a dialogue among Sol owners, by sharing applications, software, and other information for mutual member benefit. The Sol Users' Group (not affiliated officially with Processor Technology) can be contacted through Bill Buras, 4190 Maybell Way, Palo Alto, CA 94306. (No phone calls, please!)

**We need you!** In the interest of providing continued informational support, especially in connection with interfacing Processor Technology hardware with other manufacturers' software, we'd like to hear your ideas, see your programs, whatever you've got. We will be happy to publish useful information that you might contribute. Mom will finally see your name in print!

**PTC dealers.** New ones are continually added to our ever-growing list. They're all authorized to both sell and service Processor Technology products, and to act as distributors for Processor/ Software Technology software. To keep you up to date, the current dealer roster is listed in this issue of ACCESS. Of course, your dealer's always interested in hearing from PTC customers, so why not pay him a visit?

**ACCESS subscriptions.** Let us know if you've subscribed and are having trouble receiving your copy regularly. Is your mailing address correct as printed on the label? Have any suggestions for improvement?

ACCESS Issue No. 1 is now out of print; no back copies are available.

Finally, we do appreciate all the support and feedback many ACCESS readers have provided. The comments, positive, negative or otherwise, indicate your interest in PTC and help us to give you what you want. I think those of you who have contacted us on the one-to-one communication basis (by phone or letter) have found responsive follow-through on our end. Further improvement can come from your suggestions, so let us know what you're thinking. Again, the number is (415) 652-8080 for teletroubleshooting (between 9:30 am and noon or 1:30 to 4 pm Pacific Time); for technically oriented software questions, call (415) 349-8080.

See you next issue.

Ralph I. Palsson

### **Subscription Information**

ACCESS is published every six weeks. If you like what you see, we hope you'll send us \$4.00 for a year's subscription so we can keep the info coming. Write to us at Processor Technology, 6200 Hollis Street, Emeryville, CA 94608.

# 50 Hz Operation of the Sol-PC

The demand for Sols is international, and a great many countries have power systems which operate at 50 Hz (cycles per second). Sol transformers are designed to operate at this frequency without derating, and a 220, 235 or 250 volt power supply is available from the factory.

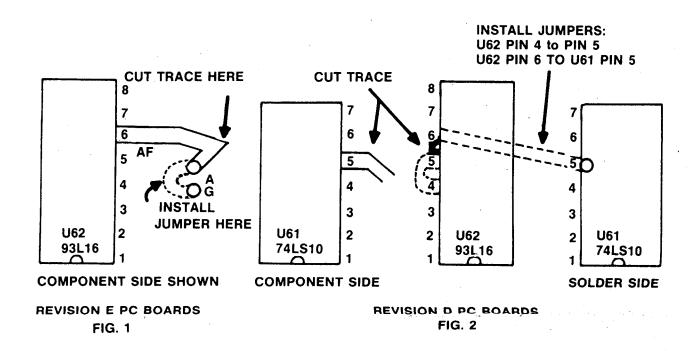
In most countries where the line frequency is 50 Hz, the television display standards have been adapted so that the vertical sweep frequency is also 50 Hz (this reduces flicker). The resulting display contains 625 scan lines per frame, or  $312 \frac{1}{2}$  lines per frame.

The frequency of the synchronization pulses produced by the Sol can be changed to this new standard quite easily on the E revision boards, and with a little more difficulty on the D revision boards. In both cases, the change involves disconnecting pin 5 of the U62 from pin 6 and reconnecting it to pin 4 of U62. Jumper pads have been provided for this purpose on the E revision, so that the change is a simple, one-cut, one-jumper modification performed on the top side of the boards. The angled trace leading from pad AF is cut and a jumper is installed between pad AF and AG.

The D revision boards requires two trace cuts. One is made on the top side of the board between U 62 and U 61 (the trace leading from pin 5 of U 61 is cut). The remaining trace cut is made on the bottom (solder) side of the board. One is between pins 4 and 5 of U 62. Two jumpers must now be installed, both on the solder side of the board. One is between pins 4 and 5 of U 62. The other connects pin 6 of U 62 with pin 5 of U 61.

The VDM-1 may also be modified to allow 625-line operation. On all revisions of the board, cut the trace connecting pins 5 and 6 of IC8. Using a wire jumper, connect pin 5 of IC 8 to pin 4 of IC 8. This is all that is required to modify the VDM-1.

These modifications will present a display of 16 visible text lines which appear somewhat more compact vertically than the 60 Hz display. This is because the time from the bottom of the display to the top has been doubled from the equivalent of four text lines to eight text lines.



Lee Felsenstein

# Your ALS-8 Applications Notes are on the Way!

After a seemingly interminable delay, the first batch of Application notes are really and truly in the mail to all you ALS-8 Users' Group members. Once the material is in your hot little hands (in a very fancy binder, no less), you'll be better able to appreciate the power and versatility of your ALS-8, and you should have some very happy hours of computing.

If you haven't received your notes by the time you read this, please drop us a note right now, so we can track down whatever clerical or shipping errors crossed you up.

Our sincerest apologies for the delay.

Will Vern even finish telling us the "real story" behind the VDM-1? Yes, indeed! The continuing saga of the Flickerless VDM-1 has been temporarily interrupted. It'll be back with the next issue. Stay tuned.

*Basic Theorem of Programming: The program is absolutely right, therefore the computer must be wrong.* 

# **Subscription Blank**

Name	
Address	
City	
State	
Zip	
Enclosed is a check for \$ for	subscriptions)

PROCESSOR TECHNOLOGY



**Editor: Aram Attarian II** 

ACCESS is published approximately every six weeks. Subscription rate: \$4 per year, from Processor Technology Corp., 6200 Hollis St., Emeryville, CA 94608. ACCESS Copyright © April 1977 by Processor Technology Corp. All Rights Reserved. Material in this publication may not be reproduced in any form without permission from Processor Technology Corp.



# A Letter From the Editor

"Give me a cigarette, because I'm so hungry that I got nobody to sleep with tonight."

Old Russian Proverb

Well, who would have thought it. There I was at 8 o'clock Saturday morning, slightly hungover, arriving at the Civic Center for the First West Coast Computer Faire - and there were already people lined up clear around the corner. (Unless I was still seeing double from the Processor Technology Dealer Banquet, which featured Peking Duck, a few Tsingtsao beers, Sweet and Sour Chicken, a few more Tsingtsao's, Manchurian Beef, a few etc.)

By the time the last plug was pulled Sunday night, more than 12,000 people had paid \$6 to \$9 a head to get a look at the latest marvels from Processor, IMSAI, Polymorphic, Apple, Byte Shops, and well over 100 other exhibitors. There were lots of neat things: programs for kids, color graphics, music (including the premiere of the Software Technology Music System – but you can read about that in our literature. No advertising here). And seminars on everything from tutorials for the complete novice to bus and interface standards. The building was basically hot, and it was crowded, and everybody was pretty high.

All in all, the impression was that it was a very good event. The people who planned the Faire did a good job, and we'll probably draw even bigger crowds next year, what with people like Radio Shack and Heathkit getting into the act. The price probably put it out of range for a lot of people who might have come this time, but given the rate of growth in the home computer field ...

### Aram Attarian II

P.S. Now that we've got ACCESS going, and we're starting to get some feedback, we're re-evaluating our procedures. Issue No. 4 will be a little late, because we're going to make some changes to make it a better quality production, in line with some of the suggestions you've made. So long 'til then.

# Attention, CONSOL Users

All Processor Technology software has recently been modified in a very important way that encourages standardization. If you've been looking forward to having some Sol software for your CONSOL Proms, you'll have to let us re-program for you. There's no charge. Just mail your CONSOL Proms, suitably packaged, to Processor Technology; we'll take care of the rest. Turn-around time is about 2 weeks, dependent on the vagaries of the U.S. Postal Service, natch.

If you're planning to upgrade to SOLOS anyway, don't worry about it.

# Newett Awl's Screen Sort

This little program does what's called a bubble sort: each byte in the sorted area is compared to the next higher byte. If the first byte has a higher value, the two are swapped in the memory. Then the same thing is done for the next two, and so on through the entire sort area. After the first pass, the last byte in the sort area will be the highest value, so when you set up to pass over the sort area again, you can shorten it by one byte at the high end. And if you keep track of what swaps take place during the sort, you can quit as soon as no swapping occurs.

I have located this routine in low memory, so you don't need much to play with it. I used the VDM screen for the sort area, so you can see exactly what's going on - if your eyes can be synched to the screen! Try putting a whole mess of garbage on the screen, then executing the program at location 0000. Your screen may never be the same!

Those of you who are adventuresome and mischievious might try modifying line 0047 to read 0047 SIZE DW, 2047 ARBITRARY LENGTH and line 0048 to read 0048 TOP EQU, 0200H USE TV DAZZLER AREA. Then if you have Lichen Wang's Kaleidoscope, assemble this program so that it is above 0900 (HEX), get Kaleidoscope running, then stop and run the sort program.

I've purposely coded the program so that it will sort any length field by manipulating the SIZE and TOP. A little practice and imagination should do the rest. I sorted the train program (naturally), but it broke my heart to see the little engine torn apart so badly and so quickly.

A couple of program notes: at line 40, the zero flag is being set or reset by the ADD B in line 37. As we all know but often forget, the DCX H at line 39 has no effect on the accumulator flags. At line 25, I just arbitrarily stuff register B with the last byte looked at.

This is an interesting use for the flag. At line 37, all I need to know is whether or not swapping occured. If the test at line 20 tells me that a byte in register A has a higher value than the byte in memory, I know for sure that it isn't zero and can safely use it for a simple flag.

#### **Reprint Permission of Newett Awl**

			0001	* * * * * * *	* * * * * * * *	* * * * * * * * *	* * * * * * * * * * * * * * * * * * * *	
			0002	*			*	
			0003	* NEWI	ETT AWL	'S SCREEI	N SORT FOR THE SIGHT *	
			0004	* OF 3	YOUR LI	FE!	*	
			0005	*			*	
			0006	*			*	
			0007	* * * * * * *	* * * * * * *	* * * * * * * * *	* * * * * * * * * * * * * * * * * * * *	
			0008					
0000 2A	3F	00	0009	SORT	LHLD	SIZE	GET SIZE OF SORT AREA	
0003 7D			0010		MOV	A,L	SEE IF SIZE IS	
0004 B4			0011		ORA	Н	ZERO	
0005 CA	3A	00	0012		JZ	DONE	IF YES, LEAVE	
0008 22	3D	00	0013	CON1	SHLD	COMPCT	SET UP COMPARISON POINT	
000B 22	3B	00	0014		SHLD	ITMCNT	RESER ITEM COUNT	
000E 01	00	00	0015		LXI	в,0	CLEAR B/C	
0011 21	00	CC	0016		LXI	H,TOP	POINT TO TOP OF AREA	
0014 11	01	CC	0017		LXI	D,TOP+1	POINT TO TOP+1 OF AREA	
0017 1A			0018	CON2	LDAX	D	GET ITEM B FROM AREA	
0018 BE			0019		CMP	М	COMPARE TO ITEM A	
0019 D2	21	00	0020		JNC	CON3	GO CON3 IF A <b< td=""><td></td></b<>	
001C 4E			0021		MOV	C,M	GET A TO REG. C	
001D 77			0022		MOV	M,A	PUT B WHERE A WAS	
001E 79			0023		MOV	A,C	PUT A WHERE B WAS	
001F 12			0024		STAX	D	PUT A WHERE B WAS	
0020 47			0025		MOV	B,A	USE BYTE FOR SWAP FLAG	
0021 23			0026	CON3	INX	Н	INCREMENT A POINTER	
0022 13			0027		INX	D	INCREMENT B POINTER	
0023 E5			0028		PUSH	Н	KEEP MEMORY REFERENCE	
0024 2A	3B	00	0029		LHLD	ITMCNT	RESTORE ITEM COUNT	
0027 2B			0030		DCX	Н	DECREMENT IT	
0028 22	3B	00	0031		SHLD	ITMCNT	RESTORE ITEM COUNT	
002B 7D			0032		MOV	A,L	TEST IF	
002C B4			0033		ORA	H	ITEM COUNT IS ZERO	

002D El 002E C2 0031 AF 0032 80 0033 2A 0036 2B 0037 C2 003A C9 003B 00 003B 00 003F FF CC00	17 00 3D 00 08 00 00 00	0034 0035 0036 0037 0038 0039 0040 0041 DONE 0042 * 0043 * WORH 0044 * 0045 ITMCNT 0046 COMPCT 0047 SIZE 0048 TOP 0049 *	KING STO F DW F DW DW	0 0 1023	REDUCE COMPARE COUNT BY 1 GO CON I IF IT DID SWAP
COMPC CON1 CON2 CON3 DONE ITMCN SIZE SORT	003D 0008 0017 0021 003A 003B 003E 0000	0004 * END 0013 0038 0040 0035 0020 0012 0014 0029 0 0009		RAM	

Eggleston's Extension Principle: Programming errors which would normally require one day to find will tape five days when the programmer is in a hurry.

TOP

CC00

0016 0017





Top Photo, Processor Technology's booth at the First West Coast Computer Faire, with some spacy stuff up on the big display. Yep, it really was that crowded all weekend.


Left, Kids engrossed in a game of Target. Maybe you're right about CHOO-CHOO, Joe - still, I know some big kids that got off on it. (See Reader Feedback).

Bottom left, Kids of all ages got turned on by Sol.

Bottom right, The Processor booth. No, that's not me in the background. Bet he plays a mean game of Target, though.








Left, Bob Marsh of Processor Technology demonstrates Sol. "You mean you can do that with a computer?"

Below left, We make the big time -- Glenn Tenney of Software Technology details the STC music system in an interview by NBC at the Faire.

Bottom right, And here I am in my red suspenders, as promised.

All photos by Rick Meyer





DEFEAT

### **Reader Feedback**

We don't have space to print all the letters we're receiving, but we'll try to get as many in as we can. We reserve the right to edit for space and content so we can include as wide a cross-section of opinion as possible. We'll reply to all of you personally if you include a self-addressed stamped envelope.

Aram Attarian II

### Sir:

As evidenced by the many excerpts in ACCESS, you obviously enjoy Conrad Schneiker's Abridged Collection of Interdisciplinary Laws. Although the Laws are not copyrighted, don't you think it would only be fair to credit the source?

Gregg Townsend Sunnyvale, CA

### Dear Gregg:

My source was Logical Laws, Accurate Axioms, Profound Principles, Trusty Truisms, Homey Homilies, Colorful Corollaries, Quotable Quotes, and Rambunctious Ruminations. This mouthful is the title of a pamphlet "compiled by the computer company that's out to make life a little simpler." Happy to credit both sources.

### AA II

Dear Aram:

Enclosed check for \$4 for a year of ACCESS. Now my observations.

1. You are doing it wrong. Should be notebook-size sheets - how does one file for reference?

2. Last year I filled out a card for which I was supposed to receive something over the year, supposedly edited by Gordon French. What happened?

3. In order for ACCESS to be meaningful, it should be understandable. The biggest fault I find with all publications is that someone just plunks down a program, period. There is a crying need to explain, in detail, at least a few times, the meaning of all the listings as they relate to hardware. Nobody to date has done this. Why do editors assume that we hobbyists know all this?

Joseph P. Chalala

Willow Street, PA

Dear Joe:

Thanks for the sub. In answer to your points:

1. Our format will be changing in the near future, and we'll take your suggestion into consideration. Good point.

2. See the reference to the ALS-8 User's Group in this issue (also in last issue).

3. Most listings include comments that are supposed to explain the software, but you're right, more text is needed for a really good understanding.

AA II

#### Dear Gentlepersons:

As you hopefully know by now, Newett Awl's choo choo train has at least one error in it. (Vol 1, No. 1 of Access). At address 00D0 the listing (page 11) shows a "A8", while the dump format on page 12 shows a "AB". Now, please, I beg of you, tell me what kind of an assembler you have that generates incorrect code... (by the way, an "AB" wipes out most of memory, I trust the "A8" to be correct). But even so, we have entered and checked the code three times, and it certainly does't seem to work on my Sol... the front part of a steam engine does appear, and it vibrates back and forth for about 5 seconds, and then as it apparently attempts to do something else, it crashes, writing "E9" 8S at 25, 26, A5, A6, 125, 126. Perhaps it could be a hardware problem, you will have a better idea about that than I.

2) Would it be possible to provide me with a copy of SOLOS and SOLED (a listing would suffice), as I would like to find out the correct way to function the tape drives among other things. I do appreciate your relative thoroughness in design and implementation of the Sol, you did a rather professional job.

I am managing the West Lafayette Data Domain Store and I put together a Sol-PC. In the mean time, we have lost the envelope and registration etc. Would you please either send another set of reg. cards & whatever or simply send what I was supposed to ask you to send (other chapters of the manual, personality module exchange, whatever, I've forgotten even what it was...)

J. Gregory Madden Mgr. Data Domain of W. Lafayette Pres. JGM Development Labs

Dear Greg:

1. Choo choo was written for VDM-1, and we'll be publishing Sol patches and updates in the next ACCESS.

2. See this issue for SOLOS.

3. Customer Service has taken care of your problem by now.

AA II

#### Dear Aram:

In the "Bug Squad," ACCESS 2, Fix No. 5, you show a cut on trace to pin 26 of J11. The descriptive matter says pin 73. Which is correct and are the other fixes as accurate?

Dr. George L. Haller Naples, Florida

Dear George:

See "Bug Squad" in this issue. The other fixes are OK.

AA II

#### Mr. Editor:

As of this date your world renowned (sic) service mgr. is still promising heaven on earth to us (I will admit) suckers! I suggest you change "protecth" to "mana-na." That's Spain for tomorrow, capito. (sic, sic, and sic).

Anyway, in my opinion you guys are full of crabs, who in his right mind would establish a computer company in a "rundown, skid row, full of yech! God forsaken place like Emeryville." Obviously, this company did, even the newspaper it publishes and personnel are affected by the locale – it's full of bugs. Care to publish this letter go ahead.

Your ads are pretty and very convincing, look who it caught with \$1000 plus to buy your A # \$!!?? Sol-20 board that won't work ME. (and a few more sics) "Whoever heard of a Sol not working." Look for mine stupid!

If I had to do it all over again will buy a Heathkit color TV set kit not a "goddam" Protech Sol-20. Count me out as your ardent supporter of Sol – it's for the birds.

Hal Martino II

Dear Hal:

Have you hugged your kids today? Love,

AA II

Dear Ralph and Aram:

Here are some general and specific comments on ACCESS.

1. The software listings are good and useful, but they take a lot of room. Might it not be better to bind up the long ones separately and sell like No. 1 and No. 2? Actually, I do hope you will provide listings of SOLED, 8K BASIC & FOCAL, ALS-8, TREK 80, etc. I am somewhat of a software listing junky -that's why I'm a PTC customer (i.e., free software).

1A. Choo Choo Train is a bit immature, games like Life and Target are more suitable even for kids. I have a 9-year-old playing Trek.

2. I am a little concerned that you are using ACCESS to distribute errata for Sol. I think you should also compile and send out loose-leaf sheets for the instruction book – or even charge for an updated instruction set. Sol systems are likely to be around for a long time and the book is likely to remain with the system, but a stack of old ACCESS's is likely to be lost and with them the errata.

2a. Should not Errata No. 3 (Ground Noise Fix) concern itself with IC #107 and not IC #33?

2b. Any reason for not revising the 8 leads to J2 on the card (cut and jump) if I want? (i.e., is it more involved?)

3. "Waiting for BASIC-5." I do see both sides of the issue. I do expect a properly designed and debugged product, with good documentation, for my money and I will wait a reasonable time for it. And I have seen how several publications have been very critical of certain minor problems – which can really hurt a manufacturer.

But then again, it's a new product and it is intended for the sophisticated hobbyist who is capable of understanding and making fixes to PC cards and software. Sol and SW #2 are good examples. Still I cannot believe that things take as long as they do, or have in the past. Perhaps the answer is a system where you have two levels of customers – those who want preliminary releases and are willing to pay for fixes or updates, and those who want a final, warranted product.

Joseph Gaffney Lyndhurst, NJ

### Dear Joe:

1. See the letter from Joe Chalala.

2. This will be the case in the future, but you have to consider the amount of bookkeeping necessary for that type of project. We'll be using Helios II to handle it, but they're hard to get right now.

2a. No.

2b. No.

Thanks for a very thoughtful letter. Readers like you will help us make ACCESS a lot more responsive.

# A Run/ Stop Circuit for User Control of Sol's X-Ready Line

The ability to stop and examine the various state of a system as the program is executing allows the user to detect errors embedded within the system. To this end, I have written a series of articles dealing with the implementation of "Front Panel" features on an S-100 system. These should assist both hobbyist and professional with standard system maintenance.

This first installment deals with stopping or slowing the instruction execution time from tens of microsecond to a user defined time. As most S-100 bus processors follow a set of protocol, the heart of any front panel is the run/stop circuit. By holding down the ready line, the user can cause the processor to idle as long as that line is down. Thus, the toggling of the ready line will allow the slowing or stopping of the processor from machine cycle to machine cycle.

With the R/S switch, you can control the X-READY line by setting and resetting the R/S (Run/Stop) flipflop U1A. With the R/S switch in the run position, the R/S flipflop is reset on  $\phi$ 2, forcing X-READY high. In the stop position, the switch NAND's together the stop value ( $\phi$ 2, PSYNC) and the MI/FETCH cycle (D05). A new fetch will then set one input high to the X-READY NAND gate.

When the R/S flipflop is set in the stop position, the state of the X-READY line is determined by the state of the single step S/S (single step) flipflop. If it's set, the !Q output applied to the other input of the X-READY NAND gate U3C will be low. And the X-READY line will be high, thus allowing the processor to run. The S/S flipflop will be reset at the next PSYNC pulse, stopping the processor.

The inverters U2D and U2E are wired as a R/S flipflop to debounce the single step switch. SSS U6 is a multi-vibrator used to set the S/S flipflop at a variable rate. The vibrator will be inhibited by U2C until the multiple step switch is depressed; its rate is determined by the values of RA, RB, and C1:

Charge time — .685 (RA + RB) C1

Discharge time — .685 (RB) C1

Period — .685 (RA + 2R2) C1

Frequency — 1.46 (RA + 2RB) C1

### Parts list:

U1 74109 For approximately 10 steps per second

U2 7406 RA = 3.3 meg

- U3 7400 RB = 3.3 meg
- U4 7420 C1 = .01

U5 555 C2 = .001 uf (C2 is a bypass capacitor of approximately .001 uf)

U6 8T97 The pull-up resistor values are 2.2K

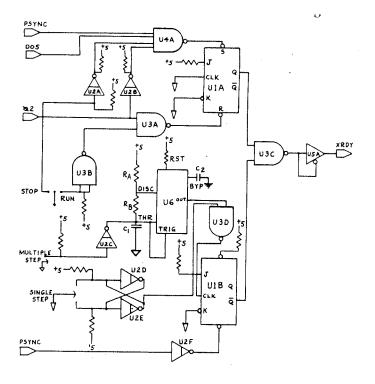
Stop/Run switch SPDT

Single Step switch SPPT

Multiple Step switch SPST Normal Open


In the next of the series, I will diagram the proper connection of indicator lights to the S-100 bus, showing use of the first two installments.

Steve Wong



# **OOPS!**

Our kit packers made a mistake! A few Sol kits shipped in April or May '77 contain form 74LS153 integrated circuits. Do not use these chips. We will gladly replace them with the proper part, i.e., 74LS253's. Let us know, and we'll take care of it immediately.



# Audio Cassette Test Routine

This is a machine language routine written to run on a Sol PC, Sol 10 or Sol 20 as a functional test of the audio cassette hardware. It uses only the ENTER, DUMP, and EXECUTE commands, and requires no additional memory.

Enter the routine through the command mode as shown in the first section of the program. At the end of this section, your Sol will return to the command mode. Then use the second section to dump memory C900 through C94F. Check that the data has been entered correctly; ignore bytes C946 through C94F.

Put good quality blank tape in your recorder and connect its aux input to the Sol Audio Out J6, using audio cable. Set the recorder's volume and tone controls per Sol Manual Section 8. Push Record and Play simultaneously to move past the leader. Pure clocks will be recorded until you give the command EXEC C900.

This command will cause a 256-bit incrementing data pattern to be recorded continuously until you stop it. When you've recorded as much tape as you want, you'll have to do a restart and return to the command mode. Rewind the tape to the beginning, then attach an audio cable from Sol Audio IN J7 to the recorder's Monitor or Earphone output. With some recorders, you'll have to disconnect the Aux/Audio Out cable before you can play back. Then put the recorder in the Play mode and execute either C90E (Normal Read Entry Point) or C91C (Alternate Read Entry Point).

The Normal Read Entry causes data to be read from the tape and displayed on the screen. The display will begin when the beginning of the data is recognized, and it will occupy 6 lines of the screen. The sequence will correspond to one of the data patterns shown in Figure E, depending on the character generator used. Visually inspect the display for correctness: the pattern should begin at the left margin of the screen and continue for two full lines, then repeat with reversed screen polarity for another two lines. The last two lines will repeat the original

pattern to fill out the display. Now, data will continue to be read from the tape and written over the previous display: only the character polarity should change, causing the display to alternate from white-on-black to black-on-white. Neither the horizontal nor vertical position should change; a shift in position indicates either the loss or addition of random characters.

To discover where read errors might be expected to occur, experiment with the volume and tone controls, audio cables, or phase-locked loop adjustments.


You can realign the received data display at any time by doing a restart to command mode and then executing C90E again. Careful examination of the display will reveal any out-of-sequence characters, which indicate read errors.

If the beginning of the pattern can't be found, use the Alternate Read Entry Point to display whatever is being read.

		Pat Tuell	
C900 C900 C900 C900 C900 C900	0001 STARI 0002 RD1 0003 RD2 0004 RD3 0005 RD4 0006 RDA	EQU 0C901 EQU 0C910 EQU 0C911	EH CH FH
C900 C900 C900	0007 TBE 0008 STS 0009 DAT	EQU 80H EQU 0FAH	
C900 DB FA C902 E6 80 C904 CA 00 C9	0011 START 0012	-	AND WAIT FOR TBE
C907 OC C908 79 C909 D3 FB	0014 0015 0016	INR C MOV A,C OUT DAT	COMPUTE PATTERN
C90B C3 00 C9 C90E DB FA C910 E6 40		JMP START IN STS ANI RDA	F FOREVER GET TAPE STATUS
C912 CA 0E C9 C915 DB FB C917 DE FF	0020 0021 0022	JZ RD1 IN DAT SBI OFFH	GET TAPE DATA
C919 C2 OE C9 C91C 21 OO CE C91F DB FA	0023 0024 RD2 0025 RD3	IN STS	
C921 E6 40 C923 CA 1F C9 C926 DB FB	0026 0027 0028	ANI RDA JZ RD3 IN DAT	GET TAPE DATA
C928 77 C929 2C C92A 7D	0029 0030 0031	MOV M,A INR L MOV A,L	PUT IT ON THE SCREEN COMPUTE SCREEN POSITION
C92B DE 00 C92D C2 1F C9 C930 26 CF	0032 0033 0034	MVI H,OCH	GO GET MORE DATA FH SET SCREEN OVERFLOW
C932 DB FA C934 E6 40 C936 CA 32 C9	0035 RD4 0036 0037	IN STS ANI 40H JZ RD4	AND WAIT FOR RDA
C939 DB FB C93B 77 C93C 2C	0030 0039 0040	IN DAT MOV M,A INR L	
C93D 7D C93E DE 80 C940 C2 32 C9	0041 0042 0043	MOV A,L SBI 80H JNZ RD4	
C943 C3 1C C9 DAT 00FB	0044 RD1 C90E	JMP RD2 RD2 C91C	
RD4 C932 TBE 0080	RDA 0040	START C900	STS 00FA

- >EXEC C900 \*\*\* CAUSES DATA PATTERN TO BE WRITTEN TO AUDIO CASSETTE INTERFACE
- >EXEC C90E \*\*\* NORMAL READ ENTRY POINT. READS FROM TAPE. WAITS FOR BEGINNING OF PATTERN, AND DISPLAY DATA READ FROM CASSETTE ON THE SCREEN
- >EXEC C91C \*\*\* ALTERNATE READ ENTRY POINT. READS FROM TAPE AND DISPLAYS DATA ON THE SCREEN

\*\*\* VISUALLY INSPECT DATA ON SCREEN. YOU SHOULD SEE AN INCREMENTING PATTERN FOR SIX LINES. THE HORIZONTAL POSTITION OF EACH CHARACTER MUST NOT CHANGE. YOU WILL SEE EACH CHARACTER ALTERNATE FROM WHITE-ON-BLACK TO BLACK-ON-WHITE AT A XXX XX 1200 BAUD RATE. CHECK FOR CHARACTERS OUT OF SEQUENCE.



# **Bug Squad**

### **Error in the Sol Input/Output Schematic**

The bug: Two pin numbers are transposed on the schematic.

*The squasher:* The pin for J1 (Carrier Detect-EIA) SCD should be labeled "8"; the pin for J1 (Data Set Ready-EIA) SDSR should be labeled "6". (See figure B)

### **Error in the Sol Manual**

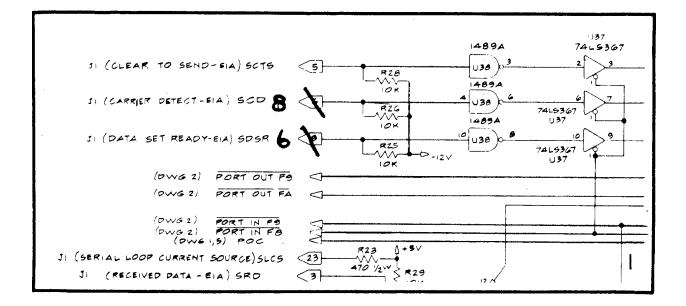
The bug: There are two mistakes on page AVII-7 pertaining to the Serial I/O Control.

*The squasher:* On S4-1, reverse the "odd" and "even." On S4-2 and S4-3, all "ON's" should be "OFF's" and all "OFF's" should be "ON's.

### Error in the DMA/Interrupt Unscramble Fix

*The bug:* We gave you this fix in the last issue of ACCESS; the wording was correct, but the drawing that accompanied it wasn't.

The squasher: Figure C shows the correct change.




### How to Jumper the 3P+S for Use with CUTER

Figure A shows the 3P + S jumpered for use with the CUTER<sup>TM</sup> operating system with a parallel keyboard and ASR-33 teletype.

The teletype is accessed as the serial pseudoport, PORT #1.

The keyboard is the normal pseudoport #0 input device. Note that the keyboard strobe signal is high until a key is pressed, then goes low for approximately 1 microsecond. If the pulse width of the strobe is greater than the time it takes to process the keyboard information (about 20 microseconds), the system will not work reliably.

Vern Muhr



# Software Techniques: The Care and Feeding of Cassette Tape Systems

Dropped bits! Yes, the symptoms of a malnourished cassette system can be pretty ugly, but they can be avoided by paying proper attention to all three basic elements of your setup - the cassette, the tape machine, and the most important of all, the human element. Follow these tips, and you'll find that the handling and maintenance routine for a cassette system is fairly simple but watch out if it isn't observed!

**The cassette.** Blank cassettes range in price from under 500 to well over \$2. The more expensive ones have better audio fidelity, but that may or may not be relevant to your needs for recording digital data. Only trial and error will give you the experience for selecting the most suitable tape, so run some tests using inexpensive cassettes; if cost is no object, you may want to try some of the more expensive ones as well. Record a few long files (program or data) and then check for read errors. (Pat Tuell's program is designed for just this.) If you have friends with experience in recording programs, by all means ask them for brand recommendations.

Length is something to consider too. A C40 cassette provides about 20 minutes of recording time per side, and at 1200 baud (120 characters per second), each minute is about 7K bytes. Think about it. Are you likely to record 140K bytes of data? If not, a C30 cassette (15 minutes a side) is quite adequate and less expensive.

Finally, a word about care. A cassette appears to be durable and impervious to the elements - quite the contrary. They can be crushed or broken, and they seem to act like a magnet for ashes, dirt and liquids. Always keep them in their protective plastic covers when they're not in use, and never leave them lying around loose.

**The tape machine.** Again, you may not need the high audio fidelity standards of the most expensive decks, in fact hi fi cassette units may not work as well as ordinary portable machines. You should choose a reliable, well-made machine that will keep the tape moving smoothly at a constant speed. We highly recommend the Panasonic RQ-413AS, retail list \$89.95. Some features that are especially helpful (though not absolutely necessary) for digital data recording:

An AUX recording input to facilitate hookups

A tone control

A digital counter to help you locate files on the tape

A review feature for fast forward or rewind while you're listening to the tape (again, to facilitate finding files).

You. It's not just the equipment and the tape that make a good cassette memory system, but what you do and how you do it. Here are some ideas to help you get the most from your system.

After you've recorded a tape, set the digital counter to zero and issue a CAT command (tape catalog SOLOS/CUTER command). As each file header is displayed, make a note of the reading on the digital counter, the exact file name, load address and file length. Label the cassette with this information. Then later you won't have to wonder where each file begins, where it will normally be loaded, or how much memory is required.

If you're putting more than one file on a tape side, use the name END for it) at the end of the last one. It will let you know when you've gone past the recorded portion in reading back.

When you're recording data, make sure that the volume control is set at the proper level – about 2/3 of full volume on many portable machines, but you should experiment to find the best setting for yours. If the volume is too high, the signal may be distorted; but believe it or not, one of the most common causes of playback problems is simply not having the volume control turned up. If you have a tone control, it should be adjusted for maximum frequency response.

Take good care of your machine. Clean the tape heads every so often, because dirty heads are a good way to introduce random read errors. Make sure all cables are properly connected – a common source of problems.

And finally, make sure that the machine is set to "Record" when you're saving programs or data onto tape. Sounds elementary, but everybody has had the experience of forgetting and kicking himself for it at least once!

### **SOLOS Unveiled**

Printed below is the entire 2048 byte SOLOS program which is the standard operating system for a Sol computer and its peripherals.

In this listing you will find a useful library of pre-written routines for developing your own programs. Included are input/output routines for all the ports, load and save routines for cassette tape, and string processing routines.

Furthermore, this listing is the best way we know to demystify SOLOS and give you the inside scoop on how it really works. The program is well written (if we don't say so ourselves), highly compact, and provides a standardized software and hardware interface between all of the Sol's internal circuitry and many external peripheral devices. We hope you will find the programming techniques it incorporates valuable.

[ ... actual SOLOS listing removed as it is available elsewhere ... ]



Processor Technology Corp. 6200 Hollis Street Emeryville, CA 94608